OUTLINE AND CONTROL OF MICROGRID NOURISHED BY INEXHAUSTIBLE VITALITY PRODUCING SOURCES

¹S.RADHA KRISHNA REDDY, ²A.UPENDER

¹Associate Professor & HOD, Dept of EEE, Holy Mary Institute of Technology& Science, Hyderabad, TS, India.

²Pg Scholar, Department of EEE (EPS), Holy Mary Institute of Technology& Science, Hyderabad, TS, India.

ABSTRACT

This paper shows a control of a microgrid at a disconnected area nourished from wind and sun powered based hybrid energy sources. The machine utilized for wind vitality transformation is doubly sustained acceptance generator (DFIG) and a battery bank is associated to a typical DC transport of them. A sun based photovoltaic is used to change over sun based power, or, in other words the normal DC transport of DFIG utilizing a DC-DC help converter in an expense viable way. The voltage and recurrence are controlled through a roundabout vector control of the line side converter, or, in other words fused with hang qualities. It changes the recurrence set point dependent on the vitality level of the battery, which moderates down over charging or releasing of the battery. The framework is likewise ready to work when wind control source is inaccessible. Both wind and sun oriented vitality squares, have maximum power point tracking (MPPT) in their control calculation. The framework is intended for finish programmed activity taking thought of all the viable conditions. The framework is additionally furnished with an arrangement of outer power bolster for the battery charging with no extra necessity. A reenactment model of framework is produced in Matlab condition and reenactment results are exhibited for different conditions e.g. unavailability of wind or sunlight based energies, lopsided and nonlinear burdens, and low state of charge of the battery. At last a model of the framework is actualized utilizing a 5 kW sunlight based PV exhibit test system and a 3.7 kW wound rotor acceptance machine and test results are delivered to reaffirm the hypothetical model and plan.

Key words: DFIG, Vector Control, Wind Vitality; Power Quality, Sun powered PV energy, Smaller scale lattice, Battery Vitality Stockpiling Framework, Sustainable power source Framework.

1. INTRODUCTION

There are likewise numerous spots, which are associated with the network, be that as it may, they don't get power for up to 10-12 hours in the day and because of it, monetary exercises of occupants endure. A significant number of such places are wealthy in sustainable power source (RE) sources, for example, wind, sun powered what's more, biomass. An independent age framework using locally accessible RE sources, can incredibly diminish the reliance on the network control, or, in other words control. Wind and sun oriented vitality sources, are more most loved than bio-mass based framework as last is powerless to production network issue. Be that as it may, wind and sun oriented energies experience the ill effects of abnormal state of intensity inconstancy, low limit use factor joined with erratic nature. Because of these variables, firm control can't be ensured for self-sufficient framework. While the battery vitality stockpiling (BES) can be useful of bringing down control change and expanding consistency, use factor can be expanded by working every vitality source at ideal working point.

ISSN NO: 2249-7455

The ideal working point too called as most extreme power point following (MPPT), requires control of the working purpose of wind vitality generator and sunlight based PV (Photovoltaic) cluster in term of speed and voltage to remove most extreme electrical vitality from information asset. The MPPT can be accomplished by power hardware (PE) based control. PE based control can likewise help vitality administration for BES.

Numerous creators have announced self-ruling sun powered PV frameworks [1-2] and self-sufficient breeze vitality frameworks [3-4]. Be that as it may, self-governing framework with just a single wellspring of vitality requires large size of capacity and related PE segments.

A half breed vitality framework comprising of at least two kinds of vitality sources, has capacity

to lessen the BES prerequisite and builds unwavering quality.

Wind and sun based energies are regular partners for hybridization. Both have been known to be reciprocal to one another in day by day and yearly example of the conduct. Recognizing favorable circumstances of this blend, numerous creators have introduced self-governing breeze sun powered cross breed frameworks [5-10]. The most loved machine for little breeze control application is perpetual magnet synchronous generator [4-5]. It is conceivable to accomplish gearless design with PMSG; be that as it may, it requires 100% evaluated converter notwithstanding costlier machine [11]. A few creators have likewise utilized breeze sun based cross breed framework with a squirrel confine acceptance generator (SCIG) [6], However SCIG has business edge with respect to machine cost, in any case, the plan doesn't have speed direction required to accomplish MPPT. Besides, if the speed direction is done, it requires full power appraised converter. A doubly nourished acceptance generator (DFIG) as a generator is generally utilized for business wind control age and its applications have been exhibited by numerous creators in their distributions for selfruling application alongside sun based PV cluster [7-101.

DFIG may work variable speed activity with bring down power appraised converters. Be that as it may, to work the framework as a smaller scale lattice, the created voltage ought to be adjusted and THD (Add up to Music Bending), must be inside prerequisite of IEEE-519 standard at no-heap, lopsided load and additionally nonlinear load. Also, both the breeze and sun oriented energies sources ought to work at MPPT. None of the creators has announced every one of these issues. They have not displayed execution parameters e.g. control quality, framework proficiency and so forth under the diverse working conditions. In addition, they additionally need test confirmation. This paper introduces a miniaturized scale matrix sustained from wind and sun based based sustainable power source producing sources (REGS). DFIG is utilized for wind control transformation while crystalline sunlight based photovoltaic (PV) boards is utilized to change over sunlight based vitality. The control of generally speaking plan, gives quality capacity to its purchasers for all conditions e.g. no-heap, nonlinear load and lopsided burdens. The controls of both producing sources, are outfitted with MPPT. Emmanouil et al. [12] have proposed a hang based control framework for small scale lattice with the assistance of independent battery converter. In the introduced plan, the hang trademark is implanted responsible for load side converter (LSC) of DFIG. This capacity differs the framework recurrence dependent on condition of charge of the battery and moderates down profound release and over-charge of the battery. The DFIG in a proposed framework has additionally two voltage source converters (VSC). Notwithstanding LSC, DFIG likewise has another VSC associated with rotor circuit named as rotor side converter (RSC).

ISSN NO: 2249-7455

With the assistance of the LSC, evaluated recurrence and voltage at the heap terminals are kept up under after conditions.

Differing measure of sunlight based and wind powers. Inaccessibility of sunlight based power or wind control. Loss of load or breakdown of the circulation framework. Diverse kinds of burdens as lopsided and nonlinear burdens.

It introduces the plan criteria of significant segments and control methodologies for different converters. At long last it presents recreation results pursued by exploratory outcomes got on a model created in the research center. At present, a large portion of the remote areas on the planet are

2. LITERUTURE SURVEY

At present, a large portion of the remote areas on the planet are fueled utilizing just diesel generators (DGs) as a vitality source (ES). This ES is exorbitant and contaminating. To cure these disadvantages and to enhance the way of life of occupants, it is desirable over create power from new sustainable power source sources (RESs), which are accessible locally and earth amicable, for example, wind, sun powered and hydropower. By and large, RESs control yield changes after some time skylines, which make their incorporation in disconnected zones enormous test. Nonetheless, correlative ESs, for example, DGs or battery vitality capacity frameworks (BESS) are constantly supported related with such RESs based power age to guarantee uninterruptible power supply to the associated burdens.

For successful and safe mix of RESs into remote regions, numerous topologies and control approaches have been accounted for in the writing. In [1], an allotment of wind and sunlight based vitality has been resolved utilizing an improvement calculation for remote region. In the steadiness of half and half sun based PV control age coordinated with a battery framework has been investigated. India In creators have recommended half breed wind-PV and battery based remain solitary power age

framework to wipe out the necessity of extra dump load to settle the framework under abundance control age. This strategy is powerful yet shockingly mind boggling in charge and requires extensive parts. For the most part, in the independent power creating frameworks (SPGSs) or half and half independent power age frameworks (HSPGSs), the voltage and recurrence are controlled utilizing legitimate exchanging of the interfacing inverter. For the most part, the hang control system is regularly favored in accomplishing recurrence control. As indicated by the hang control endures with a few disadvantages, for example, necessity of convoluted internal multicircle input control, the air conditioner transport voltage and recurrence veer off under the loss of at least one RES.

Ordinarily, for little and medium rating SPGS or HSPGS, the framework topology with less number of segments and basic in control is more favored with the end goal to give better unwavering quality, lessened capital venture, ease in upkeep and less gifted proficient for its task. As of late, control quality has gotten much consideration not just for lattice associated frameworks yet additionally in SPGSs and HSPGSs due to natural discontinuity of RESs and increment in organization of intensity hardware converter bolstered nonlinear burdens. Many control methodologies have been exhibited in the writing to relieve music and enhancing the power quality at the PCC for lattice associated frameworks, for example, given in [7]. In [8], the control of doubly sustained acceptance generator driven by a breeze turbine and sun based PV based HSPGS have been answered to direct air conditioning voltage, its recurrence and to make strides the power quality at the PCe. Nonetheless, this topology requires a few power converters, which makes this recommendation complex from the perspective of control and expensive. A three-leg self-commutated switch based VSC is utilized to direct air conditioning transport voltage and recurrence at load terminals and enhancing the power quality at the PCe. A DC-DC help converter is utilized in the middle of solar PV cluster terminals and DC transport of a VSC to separate sunlight based control and to accomplish greatest power point following (MPPT) from PV exhibit under the change in sun powered illuminations.

The primary commitments of this paper are as per the following, A straightforward and practical topology is proposed utilizing just a three-stage VSC and a DC-DC support converter for wind and sun oriented vitality based HSPGS.

• The proposed topology likewise coordinates BESS at DC transport of VSC to give elements of intensity leveling under change in wind and sunlight based power yield and load bothers.

ISSN NO: 2249-7455

- The control calculation is proposed for exchanging of VSC to accomplish harmonics pay at PCC to decrease de-rating of the SCIG, to direct voltage and recurrence at load transport and to give deficiency receptive power request of SCIG under breeze speed varieties.
- The control calculation for DC-DC support converter guarantees MPPT at sunlight based PV cluster terminals under change in sunlight based irradiance.
- Test progressively the execution of the proposed topology and its created control calculations.

3. PROPOSED SYSTEM DESCRIPTION

'A solitary line chart of the proposed sustainable power source age framework (REGS) encouraged smaller scale network is appeared in Fig. 1. The equivalent has been intended for area having most extreme control request and normal power request of 15 kW and 5 kW, separately. The evaluated limit of both breeze and sun based vitality obstruct in REGS, is taken as 15 kW. The limit use factor of 20% is considered for both vitality squares, or, in other words give entire day vitality necessity of the hamlet.

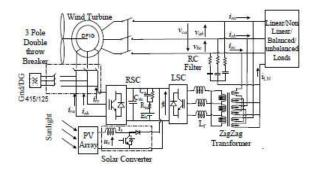


Fig. 1 Schematic of disengaged smaller scale framework arrange encouraged by sustainable power source utilizing battery storage

As appeared in a schematic graph, the breeze vitality source is disengaged utilizing a 3-post breaker from the system if there should be an occurrence of lacking breeze speed. The DC side of both RSC and LSC alongside HV side of sun based converter, is associated at the battery bank. RSC helps the breeze vitality framework to keep running at the ideal pivot speed as required by W-MPPT calculation. The LSC

controls the system voltage and recurrence. The vitality stream graph of the framework is appeared in Fig. 2.

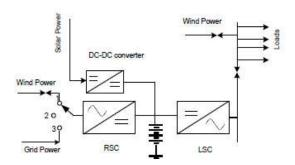


Fig. 2 Vitality stream chart of detached smaller scale matrix organize bolstered by sustainable power source utilizing battery storage

4. CONTROL ALGORITHM

As appeared in Fig.1, REGS comprises of three converters, which control portrayals, are given as pursues.

A. Control of Sunlight based Converter

A sunlight based converter, or, in other words compose DC-DC converter used to clear sun oriented power with implanted S-MPPT rationale. It depends on incremental conductance strategy [16]. The SMPPT through smart exchanging manages us so as the sun powered framework works at MPP. The stream chart of the MPPT calculation is appeared in Fig.3.

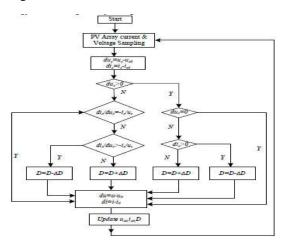


Fig. 3 Flow-diagram of sun based MPPT algorithm

ISSN NO: 2249-7455

B. Control of LSC

Since the coastal breeze turbine creates control just for 60-70% of the time, the framework ought to be intended to work at the point when no breeze control is accessible. As appeared in the control chart in Fig. 4, i* qs comprises of two parts. The first part, iqs1 relates to the power segment of DFIG current, when wind turbine is in activity. The second segments iqs2 relates to the power segment drawn at the point when stator of DFIG isn't associated with the heap terminal. The direct component of current, i*ds corresponds to the reactive power requirement at the point of commoninterconnection of the generator and filter. The information of i*qs and i*ds provides the reference stator currents and help in maintaining the voltage and frequency through the indirect vector control as elaborated in following sub-sections.

1)Frequency Set point f*s Computation: The stator frequency is controlled by the LSC. Though the system has to generate rated frequency, a droop characteristic has been incorporated which gives frequency set point as,

$$\omega_e = 2 \times \pi \times [50 + \{2 \times (V_{dc} - 240)/(V_{demax} - V_{demin})\}]$$

where V_{demin}, V_{demax} and V_{de} are the minimum, maximum and instantaneous DC bus voltage, respectively. V_{demax} is taken as 272.5 V, which is the bus voltage corresponding V_{bmax} during charging. Similarly, V_{demin} is being taken as 213.5 V, which bus voltage corresponds V_{bmin} and the battery being discharged. With these figures, the frequency varies from 49 Hz to 51 Hz.

2)i*_{ds} Computation: i*_{ds} is the magnetizing component of stator current required at load terminal and is computed as,

$$i_{dt(k)}^* = i_{dt(k-1)} + K_{pv}(v_{em(k)} - v_{em(k-1)}) + K_{iv}v_{em(k)} dt$$

where Verr(k) is the voltage error

$$V_{err(k)} = V_{Lm}^* - V_{Lm(k)}$$

VLm is amplitude of the sensed three phase line voltage at generator terminls on per unit line basis which is derived from the sesned line voltages (vLab, vLbc and vLca) as,

$$V_{Lm} = \left\{ 2 \left(v_{Lab}^2 + v_{Lbc}^2 + v_{Lca}^2 \right) / 3 \right\}^{1/2}$$

is reference line voltage, which is kept 585 V. V

3)i*qs Computation: As discussed, i*qs is divided into two sub-components as,

$$i_{qs}^* = i_{qs1}^* + i_{qs2}^*$$

i*qs1 is the quadrature component of the generator along the stator field and is computed as,

$$i_{as1(k)}^* = -L_m \cdot i_{ar(k)} / L_s$$

i*qs2 is the required quadrature of stator current when DFIG is not connected to the LSC(or load) on account of low wind speed or fault. It is the evaluated as follows.

$$i_{qs2(k)}^* = i_{qs2(k-1)} + K_{pose}(\omega_{\text{eem(k)}} - \omega_{\text{eem(k-1)}}) + K_{tose}\omega$$

e err is the error of rated frequency *e as computed from (10) and actual frequency \Box e. The evaluated values of DC quantities i*ds and i*qs are transformed to AC quantities i*sa, i*sb and i*sc using angle θstatorflux which is derived as,

$$\theta_{\text{statorflux}} = \int_{0}^{t} \omega_{e}^{*} dt$$

ids and iqs are transformed to 3-phase quantities using transformation angle 0statorflux. The derived 3-phase quantities and the sensed stator currents in a hysteresis current regulator give switching pulses to the converters.

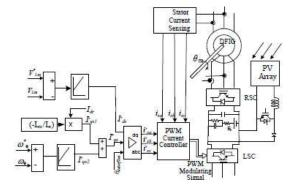


Fig. 4 Control diagram of LSC for REGS energy fed micro-grid

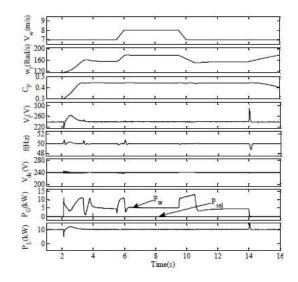
ISSN NO: 2249-7455

C. Control of RSC

RSC regulates the speed of turbine so that the system operates at MPP irrespective of varying wind conditions. It also provides magnetizing power to the generator. The control philosophy as shown in Fig. 5, includes control algorithm fordetermination of quadrature and direct components of rotor currents, *Iqr*, *Idr* and transformation angle, $\theta slip$.

5.RESULTS

The Simulink model of smaller scale matrix nourished by REGS is produced in Matlab. The sun oriented boards and wind turbine are displayed utilizing their capacities. Fig. 5 demonstrates the execution of the framework when the breeze generator is removed in a from the framework. Fig. 6 demonstrates the execution of the framework when sun oriented PV framework is removed in and taken from the framework. Both the above situations likewise examine the MPPT task through RSC and $i_{as2(k)} = i_{as2(k-1)} + K_{pase}(\omega_{\text{eerr(k)}} - \omega_{\text{eerr(k-1)}}) + K_{iase}\omega_{\text{eerr(k)}}$ based converter. Fig. 7 at lopsided nonlinear load. Fig. 8 demonstrates a situation when put away vitality and produced control are low and outside charging necessity through RSC is actuated.






Fig. 6 Execution of the framework without creating source and close planetary system is taken in the administration.

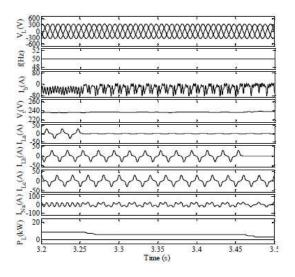


Fig. 7 Execution of the framework at unequal and nonlinear load

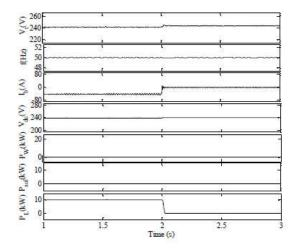


Fig.8 Execution of the framework under loss of load at battery control

CONCLUSION

The proposed miniaturized scale framework nourished from REGS has been discovered reasonable for meeting load prerequisite of a remote separated area involving couple of family units. REGS involves of wind and sunlight based vitality squares, which are intended to remove the most extreme power from the sustainable power sources and at a similar time, it gives quality capacity to the buyers. The framework has been intended for finish mechanized task. This work likewise displays the estimating of the real segments. The execution of the framework has been displayed for change in info conditions for various kind of load profiles. Under all the conditions, the power quality at the heap terminals, remains inside worthy point confinement. The adequacy of the framework is additionally gave test results with model in the lab. The framework has likewise visualized the outer battery charging by using the rotor side converter and its sensors for accomplishing rectifier activity at solidarity control factor.

ISSN NO: 2249-7455

REFERENCES

- [1] H. Zhu, D. Zhang, H. S. Athab, B. Wu and Y. Gu, "PV Segregated Three- Port Converter and Vitality Adjusting Control Technique for PV-Battery Power Supply Applications," IEEE Exchanges on Modern Gadgets, vol. 62, no. 6, pp. 3595-3606, June 2015.
- [2] M. Das and V. Agarwal, "Novel Elite Remain solitary Sun based PV Framework With High-Increase High-Effectiveness DC— DC Converter Power Stages," IEEE Exchanges on Industry Applications, vol. 51, no. 6, pp. 4718-4728, Nov.-Dec. 2015.
- [3] A. B. Ataji, Y. Miura, T. Ise and H. Tanaka, "Coordinate Voltage Control With Slip Edge Estimation to Broaden the Scope of Upheld Hilter kilter Burdens for Remain solitary DFIG," IEEE Exchanges on Power Gadgets, vol. 31, no. 2, pp. 1015-1025, Feb. 2016.
- [4] N.A. Orlando, M. Liserre, R.A. Mastromauro and A. Dell'Aquila, "A study of control issues in PMSG-based little breeze turbine framework," IEEE Trans. Modern Informatics, vol.9, no.3, pp 1211-1221, July 2013.
- [5] T. Hirose and H. Matsuo, "Independent Cross breed Wind-Sunlight based Power Age Framework Applying Dump Power Control Without Dump Load," IEEE Trans. Mechanical Gadgets, vol. 59, no. 2, pp. 988-997, Feb. 2012.

- [6] Z. Qi, "Facilitated Control for Autonomous Breeze Sunlight based Half breed Power Framework," 2012 Asia-Pacific Power and Vitality Designing Gathering, Shanghai, 2012, pp. 1-4.
- [7] M. Rezkallah, S. Sharma, A. Chandra and B. Singh, "Execution and control of little scale cross breed independent power age framework utilizing wind and sun based vitality," 2016 IEEE Industry Applications Society Yearly Gathering, Portland, OR, 2016, pp. 1-7.
- [8] A. Hamadi, S. Rahmani, K. Addoweesh and K. Al-Haddad, "A demonstrating and control of DFIG wind and PV sunlight based vitality source age sustaining four wire disengaged stack," IECON 2013 39th Yearly Gathering of the IEEE Mechanical Gadgets Society, Vienna, 2013, pp. 7778-7783.
- [9] S. K. Tiwari, B. Singh and P. K. Goel, "Plan and control of independent breeze sunlight based vitality framework with DFIG encouraging 3-stage 4-wire organize," 2015 Yearly IEEE India Gathering (INDICON), New Delhi, 2015, pp. 1-6.
- [10] S. K. Tiwari, B. Singh and P. K. Goel, "Outline and control of miniaturized scale framework sustained by sustainable power source producing sources," 2016 IEEE sixth Bury. Meeting on Power Frameworks (ICPS), New Delhi, 2016, pp. 1-6.

AUTHOR DETAILS

S.Radha Krishna Reddy completed BTech (EEE) in MITS Engineering College, Madanapalle, Chittor District, Andhra Pradesh, India and MTech (Power Electronics) from S.K. University in the year 2007. He has 13 years of teaching experience. Currently working as Associate Professor and HOD in Holy Mary Institute of Technology & Sciences, Bogaram, Medchal.District, Hyderabad, Telangana, India in EEE department and pursuing PhD in JNTU, Hyderabad. He has published 48 research papers. His interest areas are Computeraided power system analysis and modeling, wide area monitoring protection and control, Power Electronics, FACTS etc.



Mr.A.Upender received the B.Tech degree in EEE from Aurora's Engineering College,Bhongir,Telanagan, India, from JNTU University and Studying M.TECH in Electrical Power Systems at Holy Mary Institute of Technology and Science, Bogaram (V), Medchal. Dist, Hyderabad, Telangana, India in the Dept. of Electrical & Electronics Engineering. His interest areas are Computer-aided power system analysis and modeling, wide area monitoring protection and control, Power Electronics, FACTS etc.

ISSN NO: 2249-7455