Numerical Investigations on Cooling of Electronics Module with Water-Aluminum Nitride Nanofluid

Dr. Nirmal Kumar Kund

ISSN NO: 2249-7455

Associate Professor, Department of Production Engineering Veer Surendra Sai University of Technology, Burla, Odisha, India. nirmalkund@gmail.com

Abstract

The usual air cooling practice is not appropriate for the thermal management of electronics module. The present study involves an electronics module kept horizontally at the base, inside a square shaped chamber filled with AlN-Water nanofluid. The numerical studies are performed to obtain the heat transfer behaviour of electronics module for maintaining its temperature within the safe limit. For that, a 2D numerical model is being developed which also includes thermal buoyancy. The continuity, momentum and energy equations are solved to predict the thermal behaviour. Simulations are conducted to predict the temperature fields and temperature contours. The trends of results are along the expected lines. The key model parameter considered is heat flux of 70 W/cm² associated with the electronics module. The AlN-Water nanofluid is observed as giving the enhanced cooling to electronics module without any sort of thermal letdown.

Keywords: Electronics Module, Numerical, Simulation, AlN-Water, Nanofluid.

1. Introduction

The tendency towards miniaturization involves high heat flux in various applications and has provided motivation, during the past several years, for significant volume of research related to the design and development of effective cooling schemes. Wadsworth and Mudawar [1] examined on cooling of a multichip electronic module with confined 2D jets of dielectric liquid. Webb and Ma [2] studied about single phase liquid jet impingement heat transfer. Xuan and Roetzel [3] discussed about the conceptions of heat transfer correlation of nanofluids. Basak et al. [4] reported on effects of thermal boundary conditions on natural convection flows within a square cavity. He et al. [5] described about heat transfer and flow behaviour of aqueous suspensions of TiO2 nanofluids flowing upward through a vertical pipe. Anandan and Ramalingam [6] reviewed on thermal management of electronics. Kurnia et al. [7] analyzed numerically on laminar heat transfer performance of various cooling channel designs. Yang and Wang [8] simulated a 3D transient cooling portable electronic device using phase change material. Zhu et al. [9] optimized the heat exchanger size of a thermoelectric cooler used for electronic cooling applications. Gong et al. [10] presented numerically on layout of micro-channel heat sink useful for thermal management of electronic devices.

From the cited researches, to the best of author' knowledge, it is observed that there is not a single ample numerical study pertaining to the impacts of Water-AlN nanofluid on heat transfer performance of electronics modules. With this standpoint, the present paper demonstrates numerical investigations with the stated nanofluid on thermal characteristics of electronics modules. And also, the numerical model includes additional key factors like inertia, viscosity and gravity effects apart from the usual issues concerning the present physical problem. However, the stated model ignores both compressibility and viscous heat dissipation effects. The model is very well demonstrated for the detailed numerical investigations on the influences of the already stated nanofluid by taking electronics module heat flux and duct inlet nanofluid velocity as the important model parameters. Ultimately, the model results with reference to the stated nanofluid are along the lines of expectations as well.

2. Description of Physical Problem

The immaculate drawing of a normal electronics module demonstrating the base of a square shaped chamber is shown in the figure 1. It describes about the overall heat transfer from the electronics module kept horizontally at the base of square shaped chamber. The coolants considered in the present investigations is AlN-water nanofluid. A 2D model is considered to save computation/simulation time by ignoring end effects in the transverse direction. The model includes thermal buoyancy, viscosity along with the gravity effect as well. The fluid flow is considered to be laminar and incompressible. The ambient together with the no slip boundary condition is specified at the walls. For cooling of the electronics module, a convective boundary condition in the form of heat flux is introduced at the base to simulate the overall temperature variation inside the square chamber due to heat transfer. The thermo-physical properties of concerned nanoparticles combined with the additional system data, are summarized in table 1.

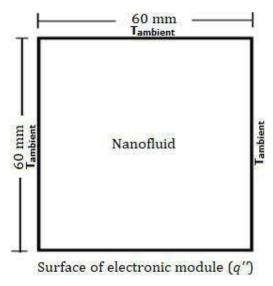


Figure 1. Schematic illustration of electronics module computational domain.

Table 1. Thermophysical properties of nanoparticles and model data

Nanoparticle Properties	ZnO	AlN	MgO
Density, ρ (Kg/m ³)	5606	3260	3560
Specific heat, CP (J/kg-K)	667	740	955
Thermal conductivity, k (W/m-	13.0	285	45
Model Data	Values		
Height/Width of chamber	60 mm		
Length of electronics module	60 mm		
Ambient air temperature	300 K		
Electronics module heat flux	70 W/cm ²		

ISSN NO: 2249-7455

3. Mathematical Formulation and Numerical Procedures

A. Generalized governing transport equations

The associated physical problem is converted into a set of governing transport equations which are solved using the related numerical procedures vis-à-vis both modeling and simulation. The related continuity, momentum and energy equations in 2D for a fully developed hydrodynamic and thermal flow situations are described in equations from (1) to (4), respectively. The compressibility and the viscous heat dissipation effects are neglected in the existing physical situation. On the other hand, the thermal buoyancy term (symbolized by $\rho g\beta\Delta T$) is included in y-momentum equation (3).

Continuity:
$$\frac{\partial u}{\partial x} + \frac{\partial v}{\partial y} = \mathbf{0}$$
 (1)

X-momentum:
$$\rho\left(\frac{\partial u}{\partial t} + u\frac{\partial u}{\partial x} + v\frac{\partial v}{\partial y}\right) = -\frac{\partial P}{\partial x} + \mu\left(\frac{\partial^2 u}{\partial x^2} + \frac{\partial^2 u}{\partial y^2}\right)$$
(2)

Y-momentum:
$$\rho\left(\frac{\partial v}{\partial t} + u\frac{\partial v}{\partial x} + v\frac{\partial v}{\partial y}\right) = -\frac{\partial P}{\partial y} + \mu\left(\frac{\partial^2 v}{\partial x^2} + \frac{\partial^2 v}{\partial y^2}\right) + \rho g\beta \Delta T \quad (3)$$

Energy:
$$\left(\frac{\partial T}{\partial t} + u \frac{\partial T}{\partial x} + v \frac{\partial T}{\partial y} \right) = \alpha \left(\frac{\partial^2 T}{\partial x^2} + \frac{\partial^2 T}{\partial y^2} \right)$$
 (4)

B. Numerical techniques

The transformed governing transport equations are solved by expending pressure based coupled framework relating to finite volume method (FVM) using the SIMPLER algorithm. As an outcome of this test, we have used 60×60 uniform grids for the final simulation. Corresponding time step taken in the simulation is 0.0001 seconds.

4. Results and Discussions

Numerical simulations are done to investigate the impacts of the AlN-water nanofluid on cooling behaviors of electronics module in terms of temperature distributions (i.e. temperature contours/fields) and surface temperatures of electronics modules. To begin with, the size of the square chamber is taken as 60 mm. Besides, the heat flux associated with the electronics module is taken as 70 W/cm².

Aluminum Nitride-Water nanofluid

With the stated model conditions, so as to study the influence of Water-AlN nanofluid on the thermal behavior of the electronics module, the numerical simulations are performed, by considering the thermophysical properties of the stated nanofluid.

Figure 2 illuminates the simulated results of the temperature field (together with the colored scale bar displaying the temperature values in terms of K) as obtained at the stated model conditions by considering AlN-Water nanofluid as coolant. The surface temperature of electronics module is found to be 312 K (which is also within the safe limit of 356 K temperature as desired in order to avoid the thermal failure of the electronics module). As expected, the temperature of the AlN-Water nanofluid is maximum near the vicinity of electronics module. And also, the temperature of the AlN-Water nanofluid gradually decreases with the increase in the distance from the electronics module and then it becomes equal to the atmospheric temperature in the far field region. The corresponding temperature contour is also demonstrated in figure 3. The trends of results are along the lines of expectations as well.

ISSN NO: 2249-7455

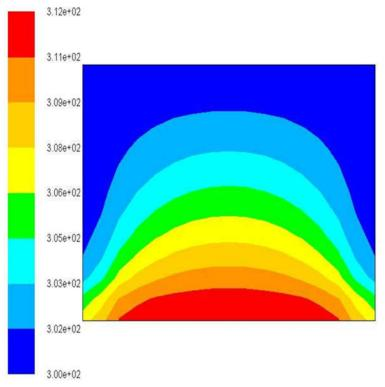


Figure 2. Temperature field with Water-AlN nanofluid as coolant.

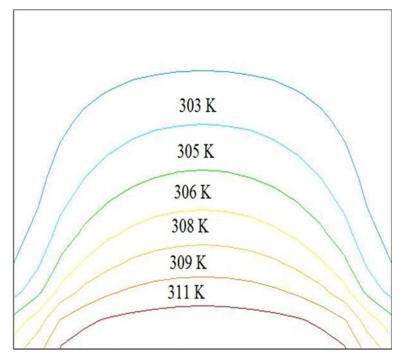


Figure 3. Temperature contour with Water-AlN nanofluid as coolant.

5. Conclusion

A numerical model pertaining to the electronics module is established to predict the thermal behavior with the AlN-water nanofluid as coolant. The model includes additional key factors like inertia, viscosity, gravity and thermal buoyancy effects apart from the usual issues concerning the present physical problem. However, the specified model ignores both compressibility and viscous heat dissipation effects. The model is very well demonstrated for the detailed numerical investigations on the influences of the already stated nanofluid by taking electronics module heat flux of 70 W/cm² as the important model parameter. The predictions of the model pertaining to the nanofluid are along the expected lines. Direct comparison with other numerical models of electronics modules is not possible because of the absence of such models in the literature. However, the experimental comparison with an in-house experimental setup is planned for the future. With the specified model conditions, it is observed that the AlN-Water nanofluid renders appropriately effective cooling behavior as the module temperature is far below the safe limit. Hence, the stated model alongside the nanofluid can be used straightway in electronics industries.

Acknowledgments

The author would like to thank the editor and the reviewers for their noble thoughts and valuable time for rendering insightful reviews to the research article.

References

- [1] D.C Wadsworth and I.Mudawar, Cooling of a multichip electronic module by means of confined two dimensional jets of dielectric liquid, Journal of Heat Transfer, November (1990), Vol. 112/891
- [2] Webb, B. W., and Ma, C. F., (1995), "Single phase Liquid Jet impingement heat transfer," Adv. Heat Transfer, vol. 26, pp.105–217.
- [3] Xuan Y, Roetzel W. Conceptions for heat transfer correlation of nanofluids. Int J Heat Mass Transfer 2000; vol 43:3701-7.
- [4] Tanmay Basak, S.Roy and A.R. Balakrishnan, Effects of thermal boundary conditions on natural convection flows within a square cavity, International Journal of Heat and Mass Transfer 49 (2006) 4525–4535.
- [5] He Y, Jin Y, Chen H, Ding Y, Cang D, Lu H. Heat transfer and flow behaviour of aqueous suspensions of TiO2 nanoparticles (nanofluids) flowing upward through a vertical pipe. Int J Heat Mass Transfer 2007; vol 50:2272-81.
- [6] Shanmuga Sundaram Anandan and Velraj Ramalingam, Thermal management of electronics: A review of literature, Thermal Science: Vol. 12 (2008), No. 2, pp. 5-26.
- [7] Jundika C. Kurnia, Agus P. Sasmito, Arun S. Mujumdar, Numerical investigation of laminar heat transfer performance of various cooling channel designs, Applied Thermal Engineering 31 (2011), pp. 1293-1304.
- [8] Yue-Tzu Yang, Yi-Hsien Wang, Numerical simulation of three-dimensional transient cooling application on a portable electronic device using phase change material, International Journal of Thermal Sciences 51 (2012), pp. 155-162.
- [9] Lin Zhu, Hongbo Tan, Jianlin Yu, Analysis on optimal heat exchanger size of thermoelectric cooler for electronic cooling applications, Energy Conversion and Management 76 (2013), pp. 685–690.
- [10] Liang Gong, Jin Zhao, Shanbo Huang, Numerical study on layout of micro-channel heat sink for thermal management of electronic devices, Applied Thermal Engineering xxx (2014), pp. 1-11.

ISSN NO: 2249-7455